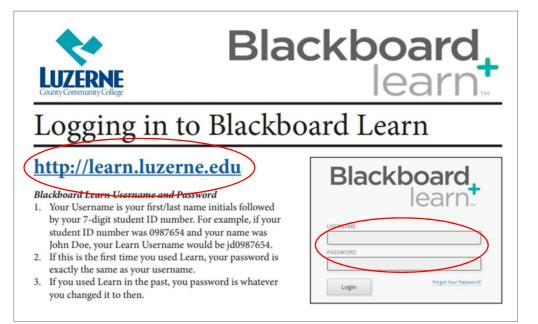
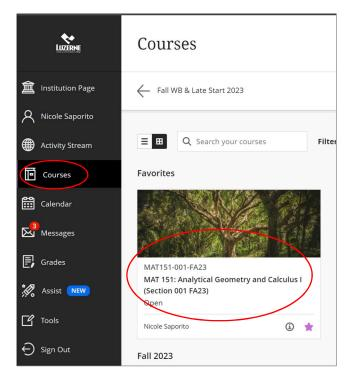
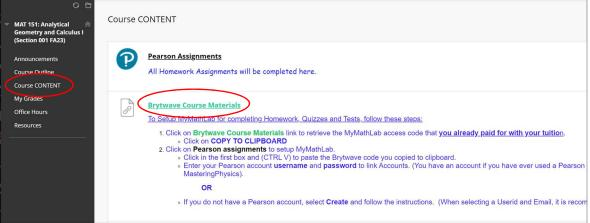
### 1. Logon to Blackboard Learn:



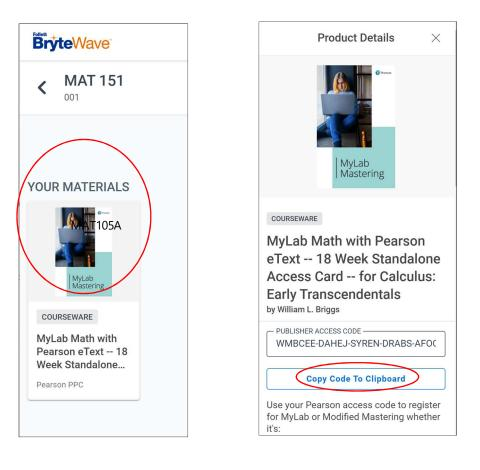
## 2. Click on COURSES, then click on your Math Course.



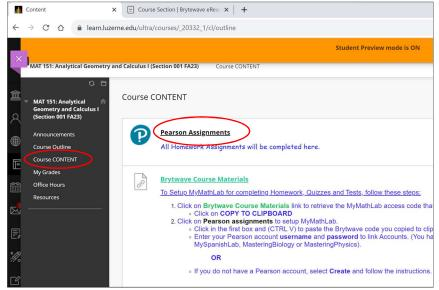
# 3.Click on COURSE CONTENT, then click on BRYTWAVE COURSE MATERIALS



4. Click on YOUR MATERIALS tile, then click on COPY TO CLIPBOARD.



 Click back to your first open tab CONTENT, Then click on COURSE CONTENT, Then PEARSON ASSIGNMENTS.



6. Click OPEN PEARSON, then Sign into your Pearson account or CREATE AN ACCOUNT if you are a new user.

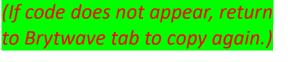
		Create an account
		Email address
	Sign in	Confirm email address
	Username	Username
		Same as email address
* *	Password	Password
	Forgot your username or password?	Your password must have 8 or more characters, at least one uppercase letter, and one number. First name
	Sign in	Last name
	By signing in, you agree to our <u>Terms of Use</u> .	Country O
Select Open Pearson to see your content.	New to Pearson?	Role Select your role
Open Pearson	Create an account	<ul> <li>I agree to the <u>Terms of Use</u> and acknowledge the <u>Privacy Policy</u>.</li> </ul>

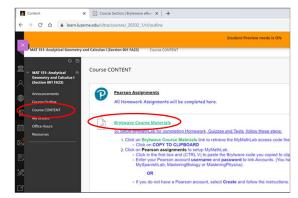
## 7. Next, click on ACCESS CODE.

Register	
• you've successfully create to continue, select an option below.	ad a Pearson account!
Select an Option	
Use an Access Code	Use a Credit Card or PayPal
A prepaid access code might come with your textbook or in a separate kit.	Student access for MyStatLab with eText for Triola, Elementary Statistics Using Excel 6e
Access Code	ALC: NOT
	18-Week student access for MyLab Statistics wit eText for Triola, Elementary Statistics Using Exce 6e
HyLab & Masserine fasterine fasterine	1000
Proven Experie Tructed	

 Click in the first box and use CTRL-ALT-V to paste, Then click on FINISH.







#### 9. When complete click GO TO MY COURSES.



(Revised September 2023)